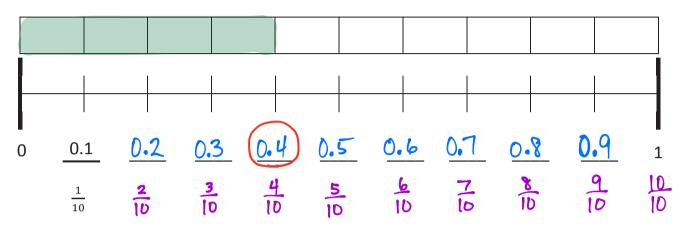
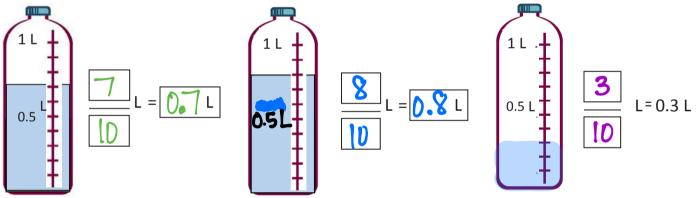
Name \_\_\_\_\_

Date \_\_\_\_\_

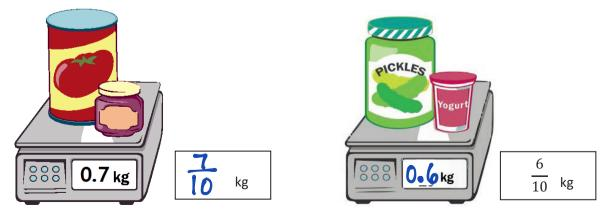
1. Shade the first 4 units of the tape diagram. Count by tenths to label the number line using a fraction and a decimal for each point. Circle the decimal that represents the shaded part.



2. Write the total amount of water in fraction form and decimal form. Shade the last bottle to show the correct amount.



3. Write the total weight of the food on each scale in fraction form or decimal form.

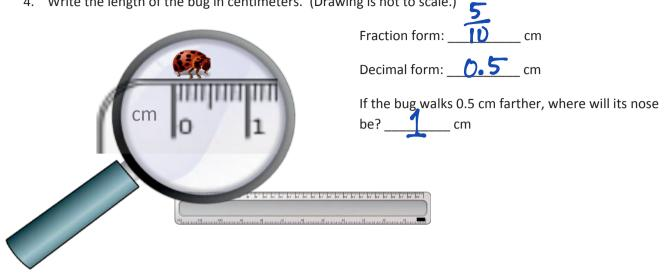




Lesson 1:

Use metric measurement to model the decomposition of one whole into tenths.

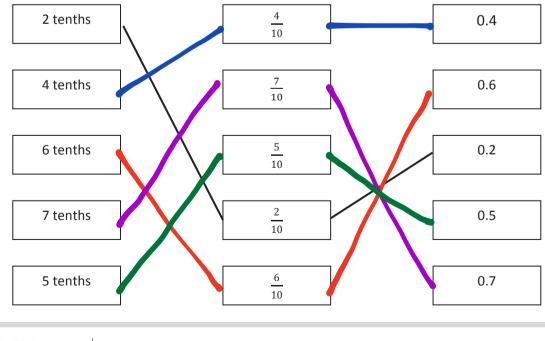
Write the length of the bug in centimeters. (Drawing is not to scale.) 4.



5. Fill in the blank to make the sentence true in both fraction and decimal form.



6. Match each amount expressed in unit form to its equivalent fraction and decimal.





Lesson 1:

Use metric measurement to model the decomposition of one whole into tenths.